ESV 406 (3/2,N.C)



FUEL OIL SOLENOID VALVES

DIRECT OPERATED, N.C, 3/2 WAY, G1/8" UP TO G1/4", 0 TO 30 BAR

■ TECHNICAL SPECIFICATIONS, DESCRIPTIONS and GENERAL FEATURES

• Fluids: Valves are suitable fuel oils, over heated water, hydraulic oil, low viscosity oils, etc... non-aggressive liquids but is not suitable for hazardous fluids

• Switching Function: Normally Closed (N.C, Closed when de-energised)

• Principle of Operation: Direct Operated

• Way Number: 3/2 (Ports / Positions)

. Connection and Port Sizes: G1/8" and G1/4"

• Connection Type: Thread (Female), G (BSPP / ISO 228-1)

• Pressure Range: 0-30 Bar

• Fluid Temperature: -10°C to max. 160°C

• Ambient Temperature: -20°C to max. 70°C

• Opening Time: 25 ms

. Closing Time: 25 ms

· Max Viscosity: 38 cSt or mm2/s

• Maximum Allowable Pressure or Design Pressure: 45 Bar

· Don't require differential pressure

· Compact design

· Valve has sealing o-rings

• Suitable AC and DC voltage, high voltage tolerance

Coil interchangeable without dismantling the valve [don't matter AC or DC]

· Low flow loss, low power loss

. Mounting position, optional any position but preferably solenoid coil vertical on top

• The fluid passing through the valve must be filtered

• Flow rate (Q) can be usually calculated as a function of pressure, density and flow coefficient

 According 97/23/EC Pressure Equipment Directive (PED), 2006/95/EEC Low Voltage Directive (LVD) and 2004/108/EC Electromagnetic Compatibility Directive (EMC)

1: Inlet

2: Outlet (Body) 3: Outlet (Enclosing Tube) De-energised: 1-3

Energised: 1-2





























Model No	Position	Connection and Port Size	Orifice Size	Flow Factor /		Operating Pressure Differential				Fluid Temperature		Seat	Approximate	Reference
				Coeffic	ent Kv Min. (For AC)		Min. (For DC)	Max. (For AC)	Max (For DC)	Min.	Max.	Seat	Weight	Figure
ESV		G	mm	L/m	m³/h	Bar	Bar	Bar	Bar	°C	ve.		kg	
ESV 406.00.025	N.C	1/8"	2.5	1-2:3,3 2-3:1,4"	1-2,0,19 2-3:0,08	0	0	30	30	-10	160	RUBY	0.4	Fig.1
ESV 406.01.025	N.C	1/4"	2.5	71-2:3,3	71-2:0,19 2-3:0,08	O	0	30	30	-10	160	RUBY	0.38	Fig.1

DIRECT OPERATED, N.C AND N.O, 2/2 WAY, G1/8" UP TO G1/4", 0 TO 16 BAR

GENERAL PURPOSE SOLENOID VALVES

OPTIONS

- · Custom options can be performed for customer's special requests
- On request; NPT (ANSI 1.20.3), R (BSPT / ISO 7-1), W (BSW / Whitworth), M [Metricl etc...
- . On request; various body surface coating, nickel plated body, different body materials, manual override, seat can be stainless steel, filter, other pipe connections, top exhaust 1mm, 1,8mm or 2,5mm orifice, 2 mounting sub-base holes at the bottom of the body
- . On request; other special supply voltages, frequencies (60 Hz), other power, coil insulation class: F (155°C), coil duty latching model
- . On request; with electronic timer, Explosion-Proof coil for use in zones 1/21-2/22 (Eex em || T4/T5), coil encapsulation material can be fiber glass reinforced (V0 or V1)
- . On request; connector with LED or without connector, connector with visual indication and peak voltage suppression, connector with cable length of 2m, Spade plug (Cable Ø 8-10 mm), connector non-flammable
- . On request other versions

ELECTRICAL CHARACTERISTICS

- Protection Degree: IP 65 (EN 60529) (with connector)
- Plug Connection: DIN 46340-3 poles connectors (DIN 43650)
- . Connector Specification: ISO 4400 / EN 175301-803 , Form A, Spade plug (Cable Ø 6-8 mm)
- Electrical Safety: IEC 335, EN 60335-1, EN 60204-1
- . Coil Insulation Class: H [180°C]
- · Coil Impregnation: Polyester Fiber-Resin Glass
- Coil Encapsulation Material: Fiber Glass Reinforced (V2)
- Supply Voltages: For AC(-) 12V, 24V, 48V, 110V, 230V For DC (=) 12V, 24V, 48V, 110 V, 230 V
- . Voltage Tolerances: For AC (-) or DC (=) %-10; %+10
- Frequency: 50 Hz
- . Coil Duty Cycle: %100 ED, Continously Rated
- . Design according to DIN VDE 0580

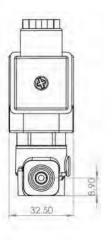
POWER CONSUMPTION

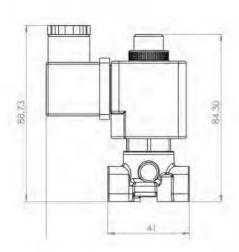
		Pow	er Con	sumption			
Alterna	ating Cur	rent (AC	Dire	t Curren	(DC)		
Model No	Voltage	Inrush (VA)	Holding (VA)	Model No	Voltage	Cold (W)	Hot (W)
ECO 10,AC.012	12V	30	18	ECO 10.DC.012	12V	16	12
ECO 10.AC.024	24V	30	18	ECO 10.DC.024	24V	16	12
ECO 10.AC.048	48V	30	18	ECO 10.DC.048	48V	16	12
ECO 10.AC.110	110V	30	18	ECO 18.DC.110	110V	16	12
ECO 10,AC.230	230V	30	18	ECO 10.DC.230	230V	16	12

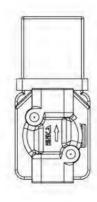
MATERIALS

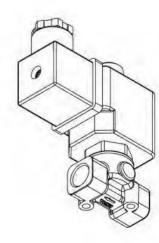
- · Body: Brass
- · Plunger Seal: RUBY
- . Enclosing Tube: Stainless Steel (AISI 430FR and AISI 304)
- Plunger: Stainless Steel (AISI 430FR)
- Springs: Stainless Steel (AISI 302)
- . Shading Ring: Copper
- . Seat: Brass
- O-rings: NBR
- · Internal Metal Parts: Stainless Steel

DIMENSIONS (mm)









ESV 406